# Vive Client Portal – Step-by-Step Guide

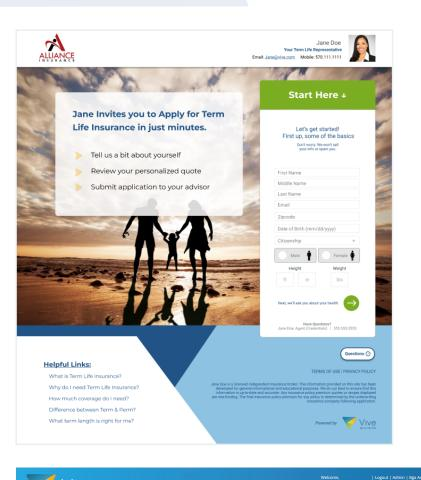


## What is it?

Vive Client Portal is a new subscription service that allows your producers to create a customizable, co-branded site which links to their existing Vive account.

Their personalized page can then be used to market directly to prospective customers-- giving them the ability to quote and start a term insurance application on their own.

All activity from this site will save automatically under their **Quotes** page found within the **Vive Client Portal** dropdown menu. Completed orders will also populate under the **Saved Quotes** tab (along with an icon indicating it came from their Portal page).

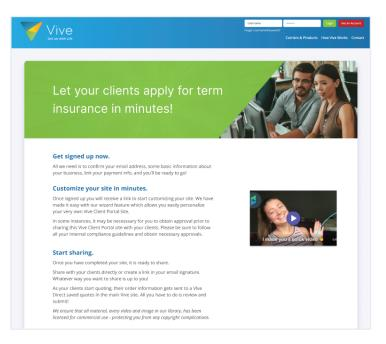


# Signing Up

From Vive, choose **Subscribe Now** from the **Vive Client Portal** dropdown located near the top of the page.

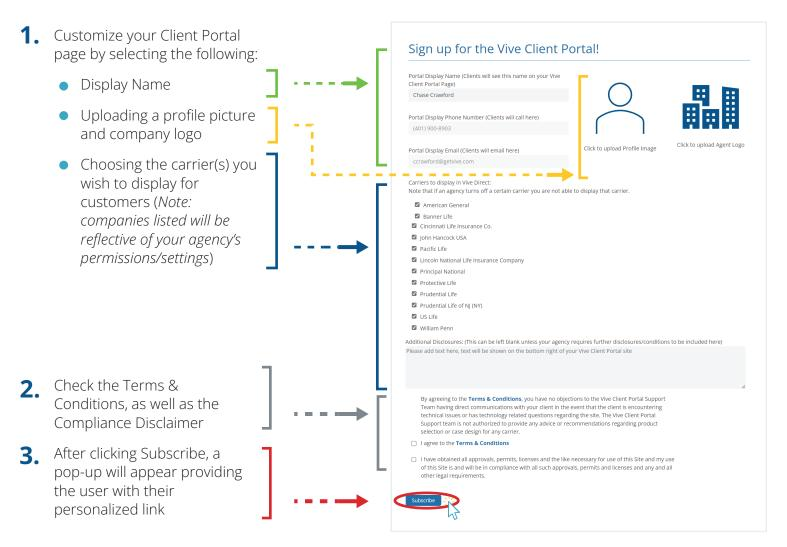
′ive

Need additional information? Click Learn More from this same menu.





### Let's Subscribe



### What's Next?

An email will be sent confirming account creation, including the link to their Portal page and steps for obtaining additional information.



### Success Valued Producer! Your Vive Client Portal is ready.

We built the Vive Client Portal to extend the Vive experience directly to your clients, keeping your trusted relationships right where they should be - Front and center.

Our modern, simple interface offers a personalized site that can be set-up in a few simple clicks. Client Portal gives customers the freedom to initiate a Term quote at their own pace - completing as much or as little as they'd like. Life insurance is important. Cetting it right is imperative.

You can access your portal via the link here: https://testvivedtc.netlify.app/6ff69ba8-dfc2-461f-bc0d-9f595ea79491

#### What happens next?

You may be part of an organization that requires your site to be approved by compliance. If so, we recommend your back office review any Client Portal literature before posting or sending to a customer.

Once you are able to start sharing your Vive Client Portal link, you can include it in email campaigns, send the URL direct to your customer, or add it to your signature line. The choice is yours.

#### Questions? Need additional help?

If you'd like more helpful tips on the Vive Client Portal, please visit our Learn More and Client Portal How To Guide. You can also click on the Manage Subscription section if you are interested in learning more about customization or billing.

Please feel free to send any additional questions or feedback to <u>ViveClientPortal@getvive.com</u>. We are here to help!